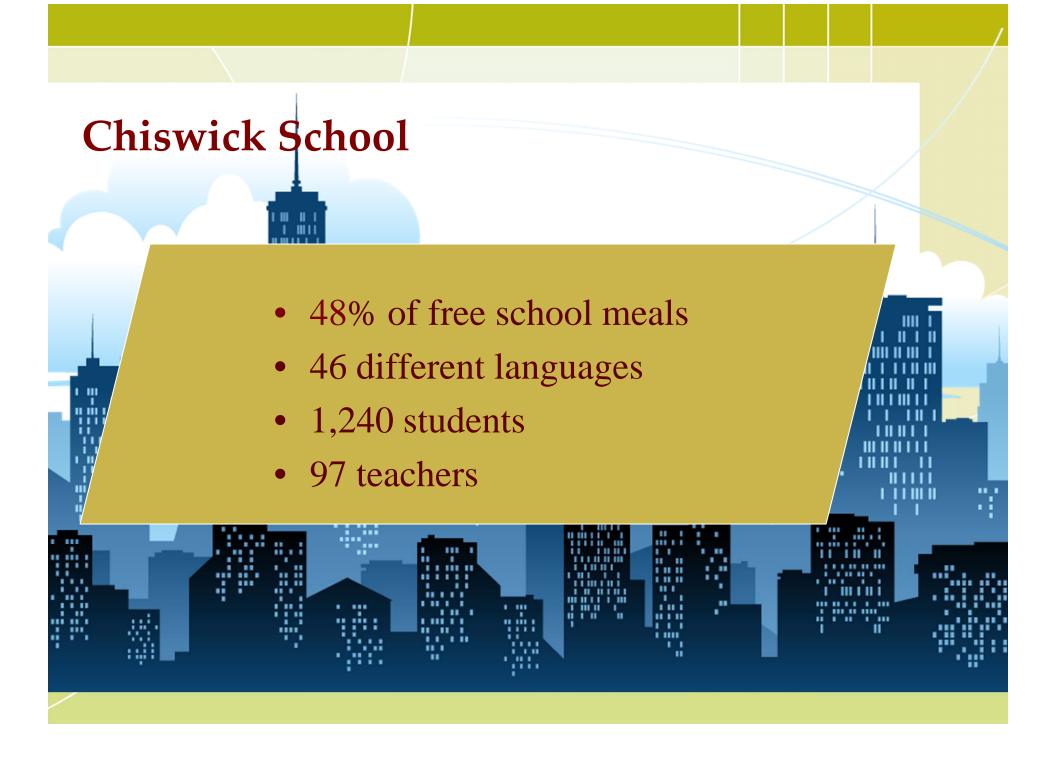


Adobe Presenter From A Teachers Point of View

@lawrencerenaldo | Adobe Educational Leader | Advanced Skills Teacher | www.lawrence1234.wordpress.com |







Instructional Designer | eLearning Creator | eLearning Lead | Teacher

As learners adopt new technologies, they are also developing new expectations for how information is received and shared across our organizations. This creates new challenges and exciting new opportunities to design learning that keeps up with the evolving needs of your organization.

Supporting Learning

How can technology support learning within my classroom?

- Differentiation
- Extension tasks
- Inquiry work
- On demand support materials
- Providing content
- EBooks

- = Liberate the teacher!!
- Educational videos

Tools I use at Chiswick School

Adobe Creative Cloud
But the tool I start with always is Adobe Presenter!



Why Adobe Presenter?

- interface/simple to use
 - attach documents
 - differentiation
 - notes
- post/ask and answer questions
- monitoring students/intervention
 - scorm/email
 - upload to your own servers
- give the students content on a memory stick

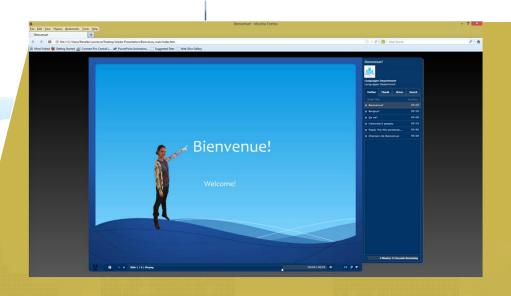
How Chiswick uses Adobe Presenter?

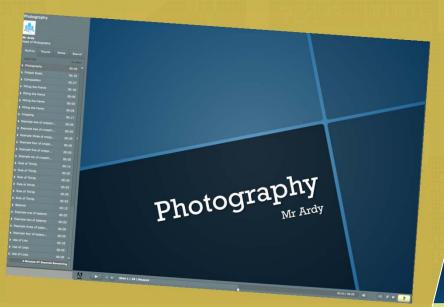
Each department will have Adobe Presenter content

- Languages, Photography, RE, Geography, PE, Design and Technology
 - deliver content to students/parents
 - parents can hear what any language sounds like
 - 24 hour learning
 - exam coursework
 - revision

DEMO

111





Summary

ij 1111111 Ą

Ħ